





### **Summary**

- Siemens portfolio for added value to the Glass Industry
- Key Trends in the Glass Industry
- The Energy Efficiency Directive
- Focus on Art. 8 : Energy audits and energy management systems
- Implementation of an energy management system
- Energy Data Management System SIMATIC B.Data: focus on key functions and benefits
- Siemens Service Offerings
- ➤ News from Hannover Fair : H2 production with SILYZER 200
- Conclusion

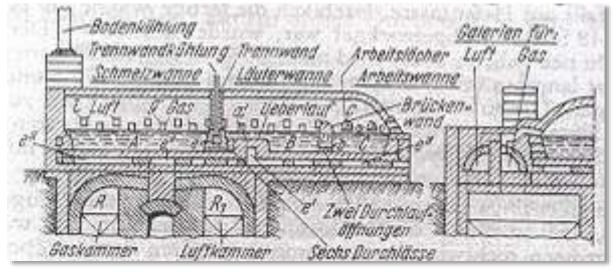
## **Siemens Tradition and Expertise in the Glass Industry**




The **invention of the regenerative furnace** by **Friedrich Siemens** in 1856 marked the beginning of the industrial revolution in the glass industry



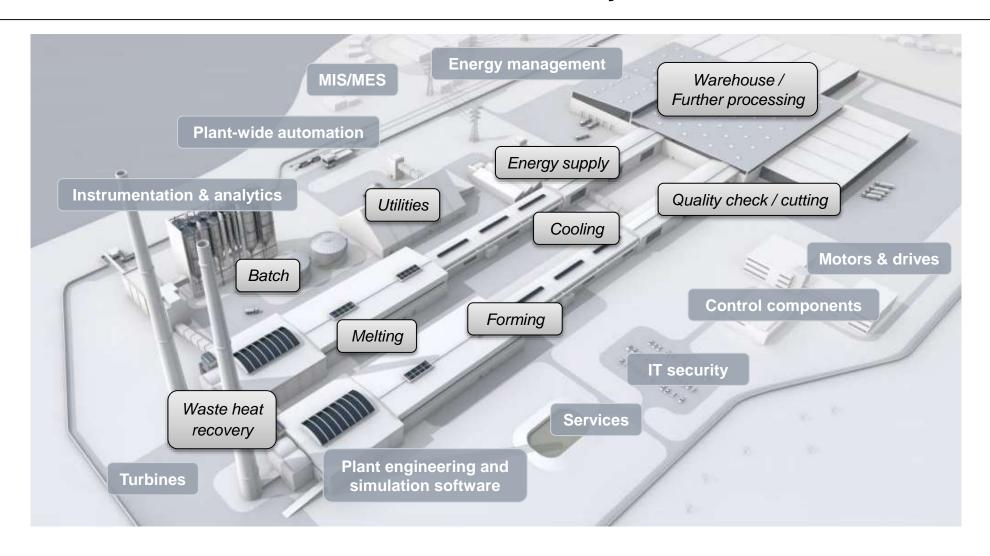
Friedrich Siemens





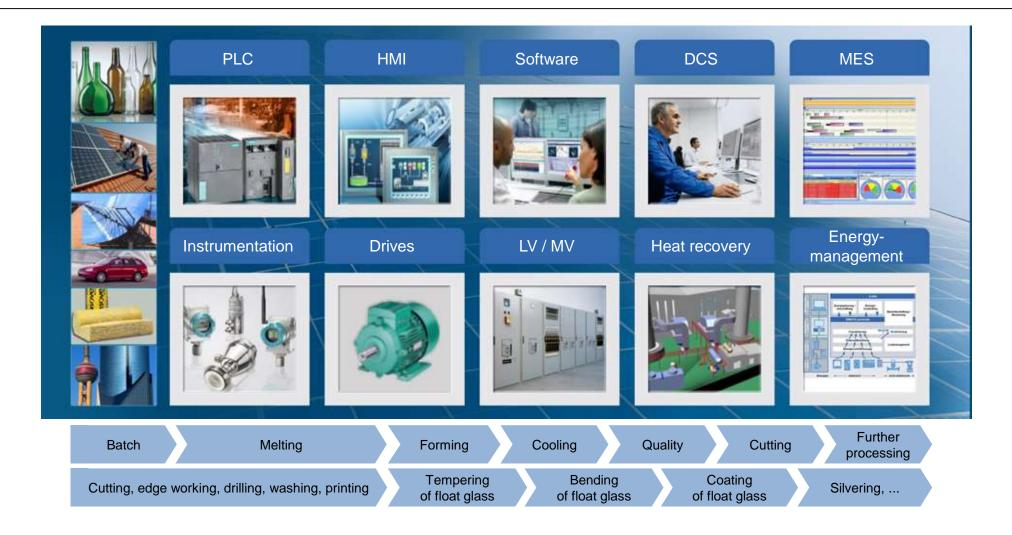


### A Unique Portfolio for added value to the Glass Industry





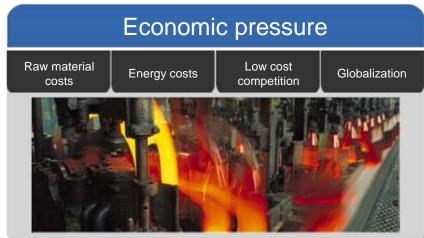
### A Unique Portfolio for added value to the Glass Industry



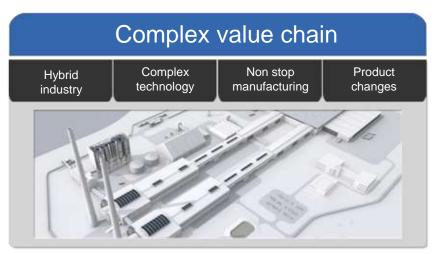


### **Key Trends in the Glass Industry**





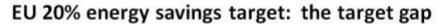


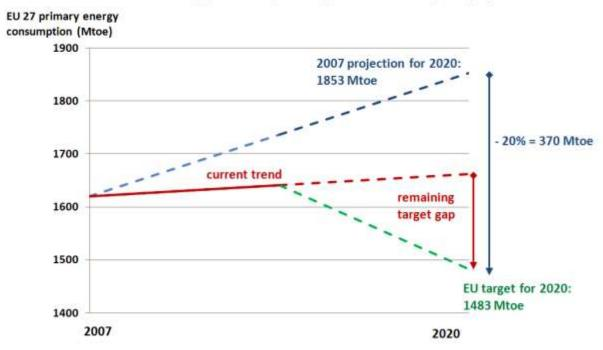


# Objective of the Energy Efficiency Directive (EED) Implications on Industry and Businesses



The EU Energy Efficiency Directive (2012/27/EU) was published on 25th October 2012 and entered into force on 4th December 2012.



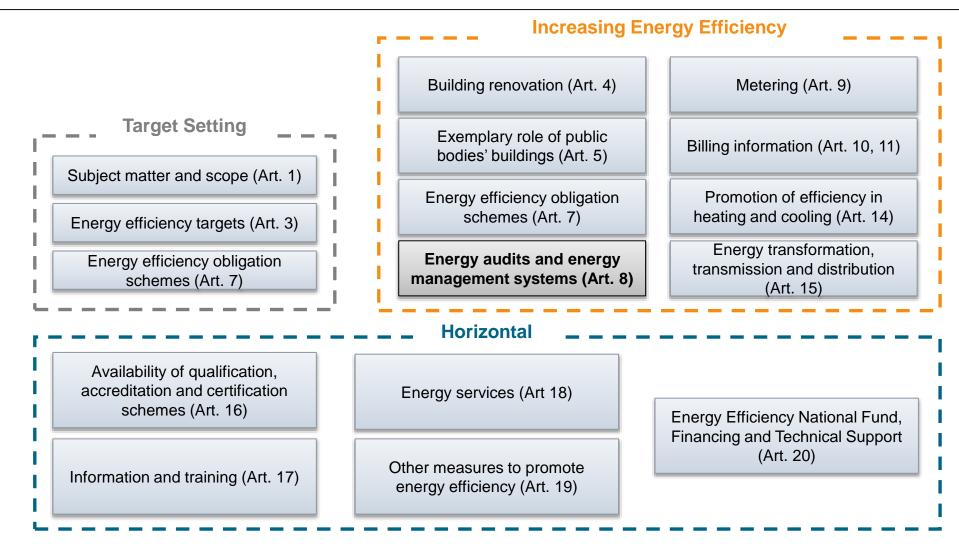


### **Objective:**

Introduction of a **common framework to support energy efficiency in the EU**; this framework is supposed to ensure that the EU energy efficiency target in 2020 is met through the definition of Indicative National Efficiency Targets.



### **EU-EED Content Overview**




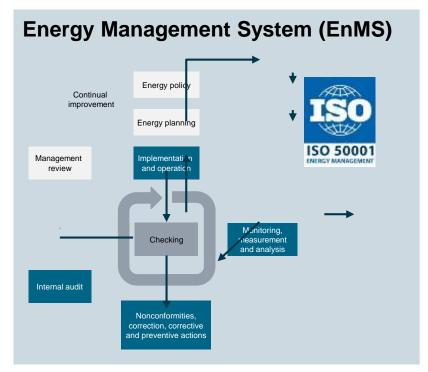


### Focus on Article 8: Energy Audits and Energy Management Systems

Large enterprises have to conduct an energy audit (EA) every 4 years and are exempted from this requirement if they are implementing an energy

or environmental management system (EnMS) by <u>5 December 2015</u>





ISO50001 compliant EnMS include annual Technical Analyses as part of the Energy Planning Procedure



### **National Implementations – Energy Audits and EnMS**

### Energy Audits shall be based on the following guidelines:' (Annex VI)

up-to-date, measured, traceable operational data on energy consumption (and load profiles)

detailed review of the energy consumption profile of buildings or groups of buildings, industrial operations or installations, including transportation

life-cycle cost analysis (LCCA) instead of Simple Payback Periods in order to take account of long-term savings, residual values of long-term investments and discount rates

be proportionate, and sufficiently representative to permit the drawing of a reliable picture of overall energy performance and identify opportunities for improvement

+ Reference to EN16247

Energy audits shall allow detailed and validated calculations for the proposed measures so as to provide clear information on potential savings.



### **Energy or Environmental Management System (Art. 8)**

include an energy audit on the basis of the minimum criteria









certified by an independent body according to the relevant European or International Standards



### **EU-EED** at a glance

### EU wide obligation

- > EU EED is being rolled out in all member states
- Differences in national legislations have to be carefully taken into consideration
- Compliance Date: 5 December 2015

### Non-SME: Cumulative Approach – Group Approach

Small affiliates of larger groups may be covered by the scheme (e.g. small offices)

### Energy Audits compliant to EN16247

- Coverage of transport energy demand in some countries compulsory
- De minimis rule depending on national implementation

### Requirements to Auditors depend on national implementation

Accreditation by national authority

### ISO50001 usually guarantees full compliance

Corporate approach as well as single-site approach



### ... some hurdles when implementing energy management



## **Energy Data Management System SIMATIC B.Data Key functions and benefits**













#### Energy Monitoring

- Energy consumption overview
- Discover energyguzzlers
- Support for load management
- Identify relevant consumption
- Improve stand-byoperation

### Energy Controlling

- Efficiency overview
- · Identify potentials
- Target achievement
- Benchmarks
- Detection of maintenance
- Energy/Production
- Identify tendencies

#### Energy Accounting

- Transparency for all consumers:
- Costs
- Consumption
- Indiv. contribution to energy policy
- Awareness
- · Basis for:
  - Energy Mngmt. process
  - Reporting
- ERP

#### Energy Prediction

- Enhanced planning reliability
- Optimized energy purchase
- Identify forecast deviations
   e.g. during "standby"
- Basis for energy buy and sell
- Correlation: energy vs. production

#### Energy Efficiency Measures

- Support for ISO50001 compliance
- Track invests and savings realized
- Track CO2emission
- Track
  improvements

## Environmental reporting

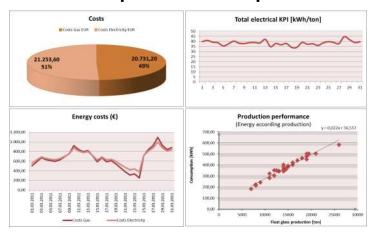
- Quick overview for management
- Automated reporting
- Supports quality audits
- Full-size-reporting for environment
- Plant- and corporate reporting



### **Energy monitoring**

### **SIEMENS**


### Plant performance report



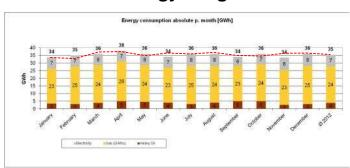
### **Energy consumption overview**

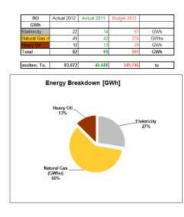


### **Energy utilization report**



### **Energy usage**





### **Batch report**



© Siemens AG 2015. All Rights Reserved.

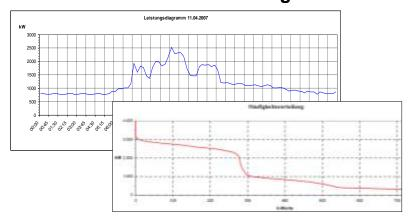
Page 14




### **Energy controlling (1/2)**

### **SIEMENS**

### **Peak Load Management**



### **Benchmark report**



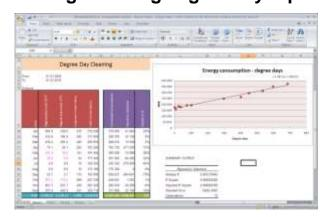
## Energy balance report compared to previous periods



#### **Utility efficiency report**



### **Heating / Cooling degree day report**



#### Glass trough KPI's per line or site



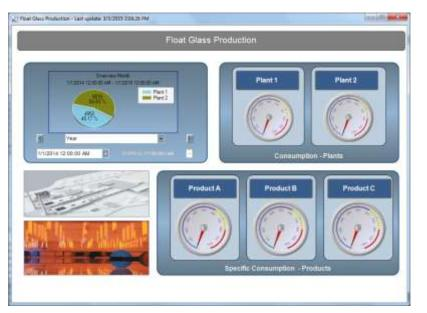
© Siemens AG 2015. All Rights Reserved.



### **Energy controlling (2/2)**



#### **KPI Dashboards**





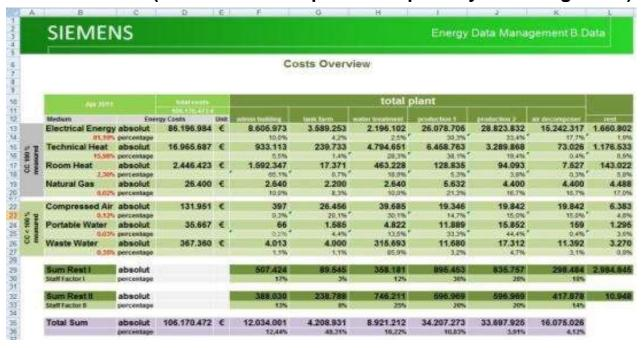




### **Energy accounting**



#### **Costs Overview (cost and consumption transparency for all segments)**

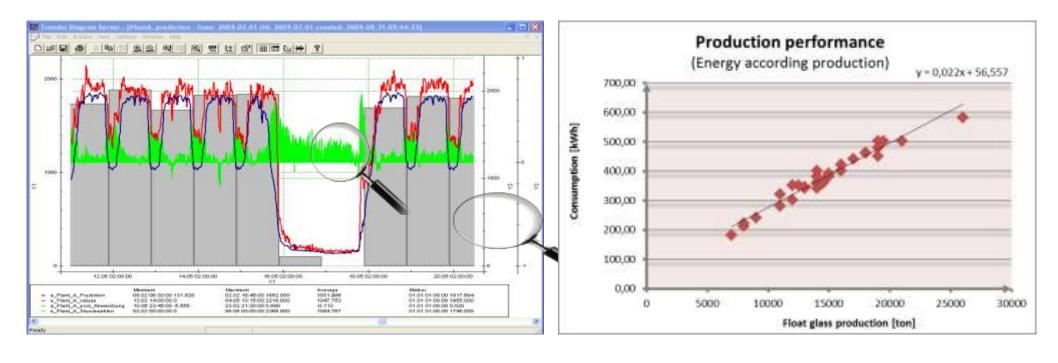




### **Energy prediction**



### **Quality of prediction and graphical KPI analysis**

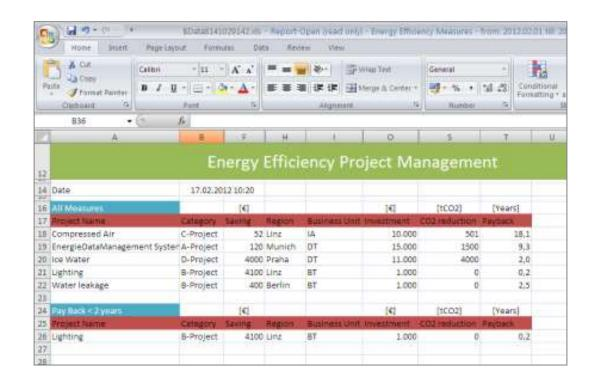


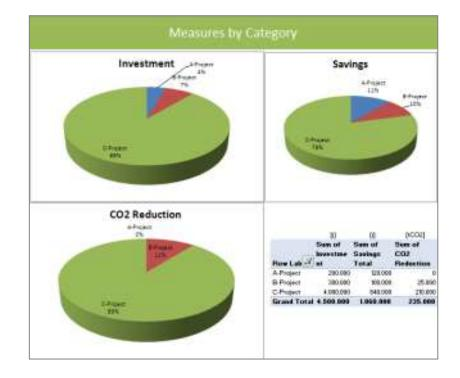


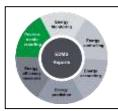
### **Energy efficiency measures**



#### Performance and monitoring of actual efficiency figures



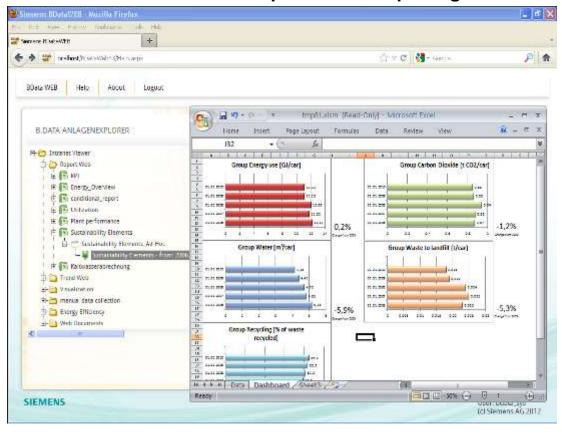




### **Environmental reporting**

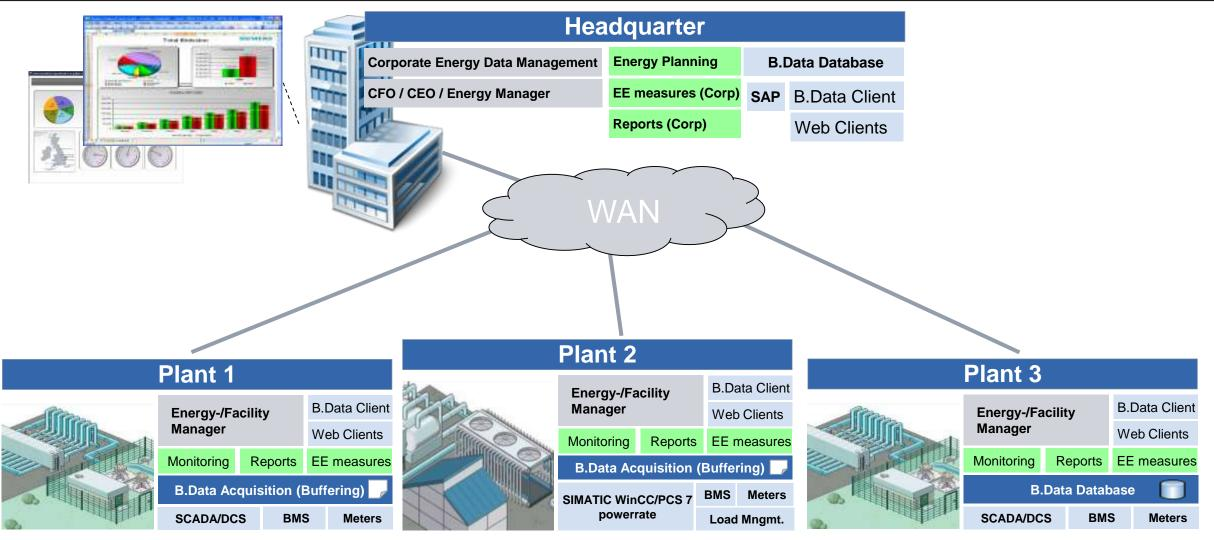


#### Web-viewer for corporate wide reporting



## **Energy Data Management System SIMATIC B.Data Scalable solution from local up to corporate level**





© Siemens AG 2015. All Rights Reserved.

### **Energy Data Management for Glass SIMATIC B.Data Summary benefits**



- Transparency of energy and media consumption, costs, energy breakdown Energy Osymanagement and emissions
- Energy Awareness will influence employees's behavior
- Support of ISO 50001 process; implementation of a corporate EM process

- Consumer and cost center oriented allocation
  - Product / batch related energy accounting
  - Measurable KPI's and Benchmarks
  - Target controlling
  - Immediate action through ONLINE overview
  - Energy tariff model optimization

- Improvement of total plant efficiency
- Reduced energy costs, Increase of profit
- Load shedding (Load Management)

Concept

- Reduced costs for data acquisition and report creation
- Sustainability, Green Image and green production
- Quality assurance



### **Siemens Service Offerings**

### **EU-EED Compliance**

### Decision Making Process & Roadmap Development

#### **System Implementation**

#### **Ongoing Services**

Presentation of general information on the EU-EED, individual particularities of national implementation in the countries of operation of the client, general discussion of alternatives.

1. Information on National Legislations

#### 2. Status Quo Analysis

Analysis of existing certifications, management schemes (ISO14001, ISO9001, EMAS), non-formalized energy management structures, energy audits performed over the past three years, etc.

#### **Energy Audits (EN 16247)**

- Accredited Energy Auditors
- Aligned to specific national legislation
- Assessment of Buildings, Processes, Transport, as required
- Lifecycle cost analysis as required
- Documentation and certification as required

#### **Energy Efficiency Projects**

- Project Development & Implementation
- Performance Guarantees
- Financing

5 December 2015

#### **Ongoing Monitoring & Optimization**

- Common Data Platform
- Data Analytics for Processes & Buildings
- Ongoing Performance Assurance

#### 3. Scenario Cost & Effort Analysis

Assessment of the costs and benefits associated with the execution of individual energy audits (X sites in Y countries) vs. the introduction and certification of an EnMS at European level.

4. Approach & Road-Map Development

Management workshop outlining a framework for EED-

compliance, either by setting appropriate requirements for audits or by drafting a road map for the introduction of ISO50001 across Europe.

#### **Energy Management System (ISO50001)**

- Individual Energy Management Maturity Assessment
- Introduction of Structures & Processes
- Data Management & Monitoring
- System Documentation
- Internal Audits & Trainings
- Facilitation of Certification

#### **EnM System Enhancement**

- Annual Audit & Management Review
- Process & Documentation Adaptation
- Regular Re-certification

#### **Energy Strategy Development**


- Strategic Energy Supply Optimization
- Corporate Energy Efficiency Programs
- Regulatory Advisory

#### © Siemens AG 2015. All Rights Reserved.

# Do you want to increase the overall efficiency and sustainability of your plant?

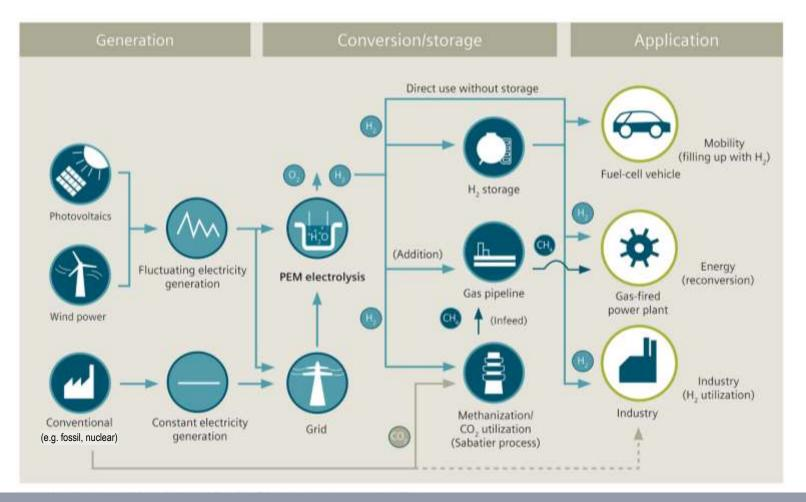


Wem j



## PEM water electrolyzer technology – a perfect match with renewable energy requirements to convert electrical into chemical power





H<sub>2</sub> drives the convergence between energy & industry markets

# Outstanding performance paired with technical options allows integration in any project scope





### Main Technical Data - SILYZER 200

	Electrolysis type / principle	PEM
	Rated Stack Power	1.25 MW
	Dimension Skid	6,3 x 3,1 x 3,0 m
	Start up time (from stand-by)	< 10 sec
	Output pressure	Up to 35 bar
•	Purity H <sub>2</sub> (depends on operation)	99.5% - 99.9%
	H <sub>2</sub> Quality 5.0	DeOxo-Dryer option
	Rated H <sub>2</sub> production	225 Nm³/h
	Overall Efficiency (system)	65 – 70 %
	Design Life Time	> 80.000 h
	Weight per Skid	17 t
	CE-Conformity	yes
•	Tap Water Requirement	1,5 I / Nm³ H <sub>2</sub>

© Siemens AG 2015. All Rights Reserved.

## **Siemens Your Partner for the Glass Industry**





- Innovative glass solutions based on our complete portfolio of systems and products
- Comprehensive service offering, providing excellent customer support
- Our global scale and financial strength secures our customers' investment in our products
- Totally Integrated Automation (TIA): Our products are easy to install and seamlessly integrate into your system
- Strong partnership with leading machine builders and system integrators for higher overall performance
- Strategic investment in R&D ensures continuation of our vision and our commitment to glass industry since 1856

### **SIEMENS**

### Thank you for your attention!



### **Pascal HUGUET**

Siemens SAS

Head of Glass Branch France

Mobile: +33 6 80 61 78 20

mailto: <a href="mailto:pascal.huguet@siemens.com">pascal.huguet@siemens.com</a>

Siemens AG VSS Glass & Solar Siemensallee 84 76187 Karlsruhe, Germany

Tel: +49 721 595 85792

www.siemens.com/glas